HeatWave™ SERIES SPECIFICATIONS HeatWave™ Series Models





FEATURES

- High grade butyl diaphragm
- Two part polyurethane, epoxy primed paint finish
- O Leak free, o-ring sealed air valve cap

- Comprehensive testing
- ISO:9001, GOST, CE/PED approved

HeatWave™ tanks are the quality solution for hydronic expansion. HeatWave™ tanks are built to the same stringent standards as the PressureWave™ and Challenger™ tanks.

With an incorporated hex nut system connection, HeatWave™ tanks are easy to install. Its air chamber sealed with a brass air valve and o-ring sealed air cap will provide many years of leak free and service free life. Its two part polyurethane, epoxy primed paint finish will withstand the harshest indoor and outdoor climates throughout the world. HeatWave™ tanks are quality tested at several stages on the production line to insure the structural integrity of every tank.

The HeatWave™ expansion tank is designed to be either supported by the system piping, the wall mounting bracket (inline models) or freestanding (vertical models w/ base).

The expansion tank, pipes and your connections if installed incorrectly could leak water. Install the expansion tank in a location where any water leak will not cause damage. The manufacturer is not responsible for any water damage in connection with this expansion tank.

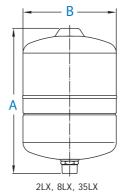
Model #'s		Nominal Volume		Shipping (box) Volume		Shipping (box) Weight		Dimensions					
								А		В		C	
Old Part Number	New Part Number	liter	gal	m³	ft³	kg	Ibs	cm	inches	cm	inches	cm	inches
Inline Models													
HW2	HWB-2LX*	2	0.5	0.055	1.94	12.83	28.29	20.90	8.23	12.60	4.96		
HW8	HWB-8LX	8	2.1	0.016	0.57	2.20	4.85	31.30	12.32	20.20	7.95		
HW12	HWB-12LX	12	3.2	0.023	0.81	2.90	6.39	36.70	14.45	23.00	9.06		
HW18	HWB-18LX	18	4.8	0.029	1.02	3.80	8.38	36.70	14.45	27.90	11.20		
HW24	HWB-24LX	24	6	0.042	1.48	4.90	10.80	44.70	17.60	29.00	11.42		
HW35	HWB-35LX	35	9.2	0.058	2.05	6.70	14.77	48.10	18.94	31.80	12.50		
Vertical Models w/ base													
HW60V	HWB-60LV	60	14	0.102	3.60	10.80	23.81	57.60	22.68	38.90	15.31	16.00	6.30
HW80V	HWB-80LV	80	20	0.134	4.73	15.30	33.73	77.10	30.35	38.90	15.31	16.00	6.30
HW100V	HWB-100LV	100	26.4	0.168	5.93	18.20	40.12	80.40	31.65	43.00	16.90	12.90	5.08
HW130V	HWB-130LV	130	34.3	0.21	7.41	26.70	58.86	107.40	42.28	43.00	16.90	12.90	5.08
HW150V	HWB-150LV	150	40	0.28	9.89	31.40	69.23	92.40	36.38	53.00	20.87	13.85	5.45

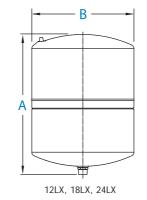
Factory pre-charge: HWB-2LX - HWB-24LX 0.7 bar/ 10 psi; HWB-35LX 1 bar/15 psi; HWB-60LV-HWB-150LV 1.5 bar/ 22 psi * Minor dimensional variation may occur

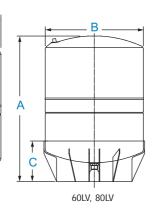
Maximum Working Temperature: 99°C / 210°F Maximum working pressure 6 bar / 87 psi

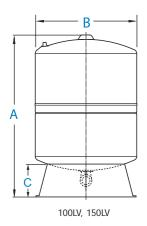
System Connection: Chromed Carbon Steel 3/4" BSP - Stainless Steel 1" BSP elbow

* HWB-2LX: 12 pcs/ box









ISO:9001 (€ 🖭

25