

Date: 11/10/2018

Position | Qty. | Description

1 TPD 32-180/2 A-F-A-BQQE



Product No.: 98958122

Single-stage, close-coupled, volute twin-head pump with in-line suction and discharge ports of identical diameter. The twin-head pump is designed with two parallel power-heads. The pump is of the top-pull-out design, i.e. the power head (motor, pump head and impeller) can be removed for maintenance or service while the pump housing remains in the pipework.

Each power head is fitted with an unbalanced rubber bellows seal. The shaft seal is according to EN 12756. Pipework connection is via PN 6/10 DIN flanges (EN 1092-2 and ISO 7005-2).

Each power head is fitted with a fan-cooled asynchronous motor of indentical size.

Liquid:

Pumped liquid: Water
Liquid temperature range: -25 .. 120 °C
Liquid temperature during operation: 20 °C
Density: 998.2 kg/m³

Technical:

Rated flow: 6.6 m³/h
Rated head: 11.1 m
Actual impeller diameter: 118 mm
Primary shaft seal: BQQE

Curve tolerance: ISO9906:2012 3B

Materials:

Impeller:

Pump housing: Cast iron

EN-JL1040

ASTM A48-40 B

Stainless steel

DIN W.-Nr. 1.4301

AISI 304

Installation:

Range of ambient temperature: -30 .. 40 °C Maximum operating pressure: 10 bar Flange standard: DIN Pipe connection: **DN 32** Pump inlet: **DN 32 DN 32** Pump outlet: Pressure rating: PN 6/10 (@):280 mm Flange size for motor: FT85

Electrical data:

Motor type: 71B
IE Efficiency class: IE3

Rated power - P2: 2 x 0.55 kW Mains frequency: 50 Hz

Rated voltage: 3 x 220-240D/380-415Y V



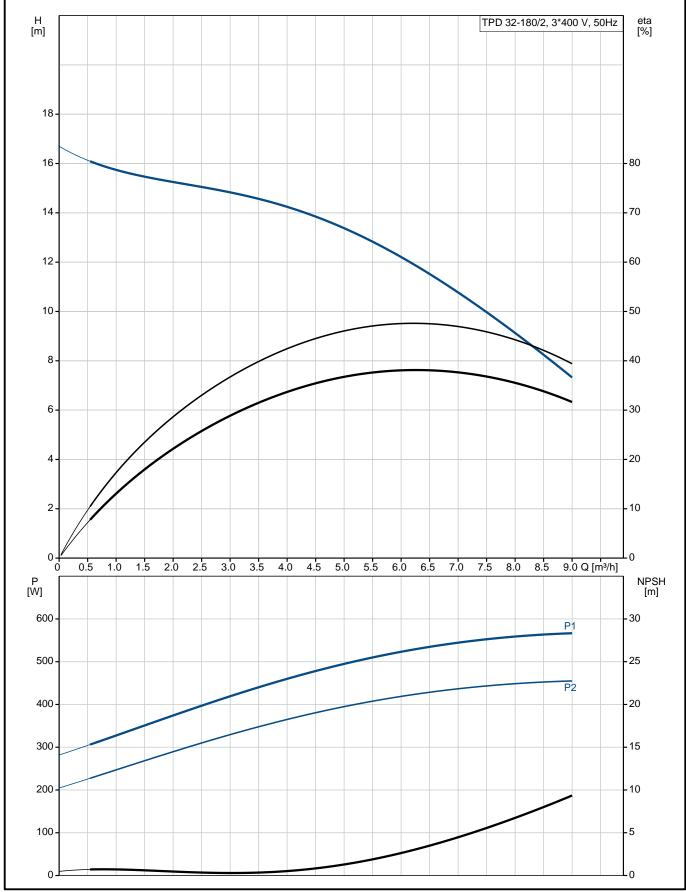
Date: 11/10/2018

			Date.	11/10/2010
Position	Qty.	Description		
		Rated current:	2.50/1.44 A	
		Starting current:	580-620 %	
		Cos phi - power factor:	0.80-0.70	
		Rated speed:	2830-2850 rpm	
		Efficiency:	IE3 77,8%	
		Motor efficiency at full load:	77.8 %	
		Motor efficiency at 3/4 load:	81.5 %	
		Motor efficiency at 1/2 load:	79.5 %	
		Number of poles:	2	
		Enclosure class (IEC 34-5):	55 Dust/Jetting	
		Insulation class (IEC 85):	F	
		Others:		
		Minimum efficiency index, MEI	: 0.64	
		ErP status:	EuP Standalone/Prod.	
		Net weight:	50.8 kg	
		Gross weight:	57.8 kg	
		Shipping volume:	0.12 m ³	
		Country of origin:	HU	
		Custom tariff no.:	84137065	
	ı	I		



Date: 11/10/2018

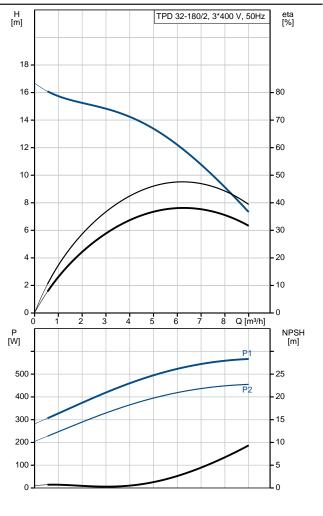
98958122 TPD 32-180/2 A-F-A-BQQE 50 Hz





Date: 11/10/2018

Description	Value
General information:	
Product name:	TPD 32-180/2 A-F-A-BQQE
Product No:	98958122
EAN number:	5712604245897
Price:	1.921,00 GBP
Technical:	1.021,00 051
Rated flow:	6.6 m³/h
Rated head:	11.1 m
Head max:	180 dm
Actual impeller diameter:	118 mm
Primary shaft seal:	BQQE
Curve tolerance:	
	ISO9906:2012 3B
Pump version:	A
Model:	A
Materials:	
Pump housing:	Cast iron
	EN-JL1040
	ASTM A48-40 B
Impeller:	Stainless steel
	DIN WNr. 1.4301
	AISI 304
Material code:	A
Installation:	
Range of ambient temperature:	-30 40 °C
Maximum operating pressure:	10 bar
Flange standard:	DIN
Pipe connection:	DN 32
Pump inlet:	DN 32
Pump outlet:	DN 32
Pressure rating:	PN 6/10
(@)	280 mm
Flange size for motor:	FT85
Connect code:	F
Liquid:	•
Pumped liquid:	Water
Liquid temperature range:	-25 120 °C
Liquid temperature during operation:	
Density:	998.2 kg/m³
Electrical data:	
Motor type:	71B
IE Efficiency class:	IE3
Rated power - P2:	2 x 0.55 kW
Mains frequency:	50 Hz
Rated voltage:	3 x 220-240D/380-415Y V
Rated current:	2.50/1.44 A
Starting current:	580-620 %
Cos phi - power factor:	0.80-0.70
Rated speed:	2830-2850 rpm
Efficiency:	IE3 77,8%
Motor efficiency at full load:	77.8 %
Motor efficiency at 3/4 load:	81.5 %
Motor efficiency at 1/2 load:	79.5 %
Number of poles:	2
Enclosure class (IEC 34-5):	55 Dust/Jetting
Insulation class (IEC 85):	F
Motor protec:	NONE
Motor No:	85805103
INICIOI INC.	55505105





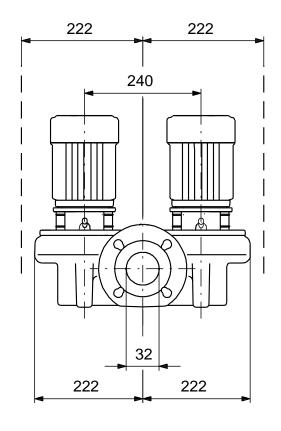
Date: 11/10/2018

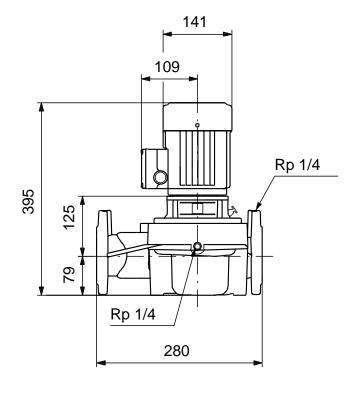
Description	Value
Minimum efficiency index, MEI :	0.64
ErP status:	EuP Standalone/Prod.
Net weight:	50.8 kg
Gross weight:	57.8 kg
Shipping volume:	0.12 m³
Country of origin:	HU
Custom tariff no.:	84137065

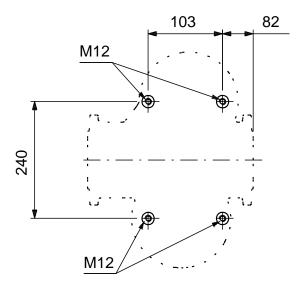


Date: 11/10/2018

98958122 TPD 32-180/2 A-F-A-BQQE 50 Hz







Note! All units are in [mm] unless others are stated. Disclaimer: This simplified dimensional drawing does not show all details.



Date:

11/10/2018

98958122 TPD 32-180/2 A-F-A-BQQE 50 Hz

