

### **Operating data**

Fluid media	Water
Fluid temperature <i>T</i>	-20 °C
Ambient temperature T	-15 °C
Maximum operating pressure PN	16 bar
Note on dimensioning	16 bar to 120°C, 13 bar to 140°C
Minimum efficiency index (MEI)	0.4

### Hydraulic data

Minimum efficiency index (MEI)	0.4
Max. operating pressure <i>p</i>	16 bar
Maximum operating pressure PN	16 bar
Min. fluid temperature $T_{\min}$	-20 °C
Max. fluid temperature $T_{\rm max}$	140 °C
Max. ambient temperature $T_{ m max}$	40 °C
Note on dimensioning	16 bar to 120°C, 13 bar to 140°C

### Motor data

Mains connection	3~400 V, 50 Hz
Voltage tolerance	±10 %
Motor efficiency class	IE3
Rated power P <sub>2</sub>	4.00 kW
Rated current $I_{N}$	7.75 A
Rated speed <i>n</i>	2900 1/min
Power factor $\cos \varphi$	0.83
Motor efficiency $\eta_{ m M}$ 50%	85.7 Percentage
Motor efficiency $\eta_{ m M}$ 75%	87.5 Percentage
Motor efficiency $\eta_{ m M}$ 100%	88.1 Percentage
Motor winding up to 3 kW	-
Motor winding from 4 kW	-
Insulation class	F
Protection class motor	IP55
Motor protection	no

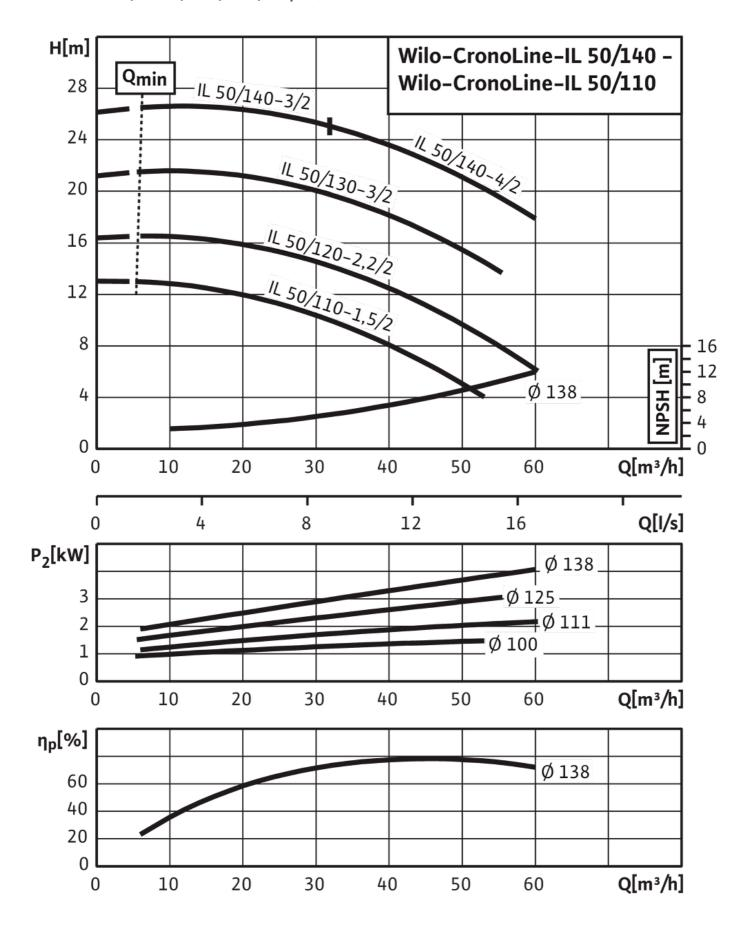
### Materials

Pump housing	5.1301/EN-GJL-250 KTL- coated
Impeller	EN-GJL-200 (GG-20) Cast iron
Shaft	Stainless steel
Mechanical seal	AQ1EGG
Lantern	5.1301/EN-GJL-250 KTL- coated

### **Installation dimensions**

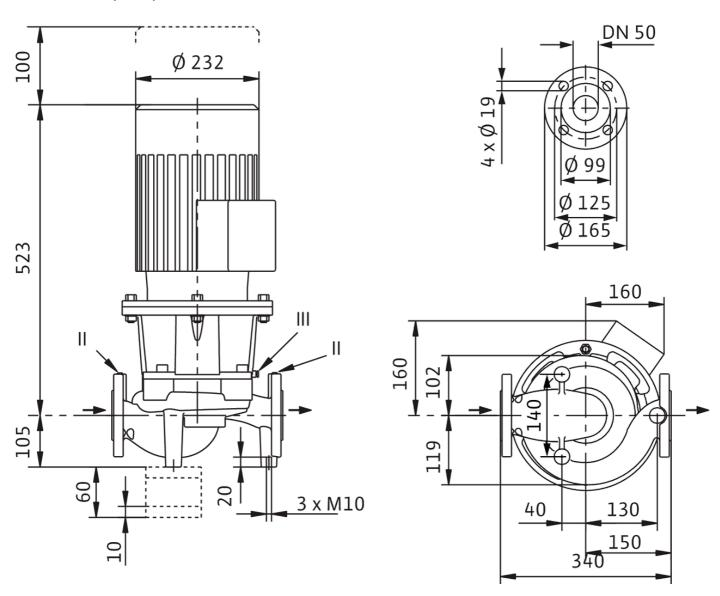
Pipe connection on the suction side <i>DNs</i>	DN 50
Pipe connection on the pressure side <i>DNd</i>	DN 50
Port-to-port length <i>L0</i>	340 mm

CronoLine-IL 50/110-1,5/2 - 50/140-4/2, 2-pole, 50 Hz





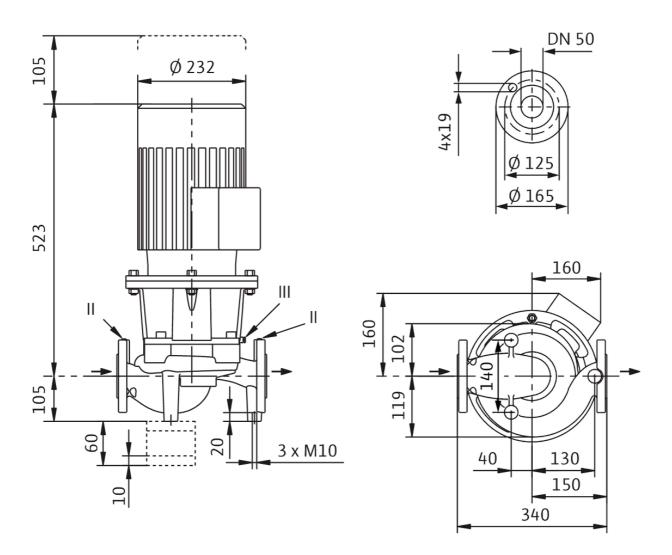
## CronoLine-IL 50/140-4/2



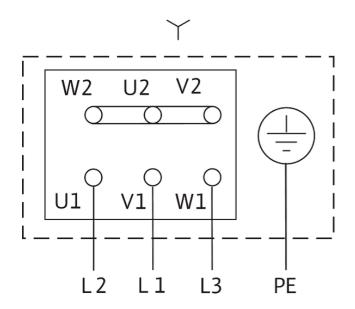
II Pressure measuring connection  $R^1/_8$ ; III Ventilation  $R^1/_8$ 

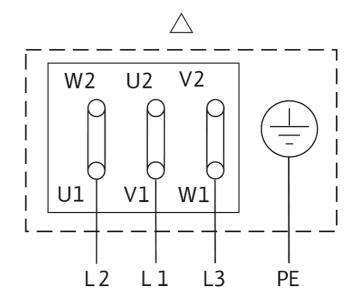
## CronoLine-IL 50/140-4/2











Δ: Connection diagram delta connection

Y: Connection diagram star connection

Motor protection switch required on-site. Check the direction of rotation! To change the direction of rotation, exchange any two phases.

$$P_2 \le 3 \text{ kW } 3 \sim 400 \text{ V Y}$$

3~230 V Δ

$$P_2 \ge 4 \text{ kW } 3 \sim 690 \text{ V Y}$$

3~400 V Δ

After removing the bridges,  $Y-\Delta$  start is possible.



## **Product data**

Brand	Wilo
Product description	CronoLine-IL 50/140-4/2
Article number	2120878
EAN number	4048482217499
Colour	Green
Minimum order quantity	1
Date of sales availability	2015-09-01

# Packaging

Number per layer	1
Packaging property	Transport packaging
Packaging type	Cardboard box
Pieces per pallet	1

## Dimension, weight

Length with packaging	795 mm
Length L	632 mm
Height with packaging	465 mm
Height <i>H</i>	352 mm
Width with packaging	395 mm
Width W	287 mm
Gross weight, approx. <i>m</i>	71.4 kg
Net weight, approx. <i>m</i>	67 kg



Single-stage glanded centrifugal pump with in-line design for pipe installation or installation on a base. Low-vibration and low-noise monobloc design with lantern and rigidly connected standard flange motor. With forced-flow circulation, bidirectional bellows mechanical seal and cavitation-reducing impeller. Flange with R 1/8 pressure measuring connections.

Pump housing and lantern are cataphoretic-coated.

Motors in IE3 technology as standard. Pump with motor  $\geq$  5.5 kW ...  $\leq$  55 kW are equipped as standard with a PTC thermistor sensor for motor protection.

### **Operating data**

Fluid media	Water
Fluid temperature T	-20 °C
Ambient temperature <i>T</i>	-15 °C
Maximum operating pressure PN	16 bar
Note on dimensioning	16 bar to 120°C, 13 bar to 140°C
Minimum efficiency index (MEI)	0.4

#### **Motor data**

Motor efficiency class	IE3
Mains connection	3~400 V, 50 Hz
Voltage tolerance	±10 %
Rated power P <sub>2</sub>	4000.0 W
Rated speed <i>n</i>	2900 1/min
Rated current $I_{N}$	7.75 A
Power factor $\cos \varphi$	0.83
Motor efficiency $\eta_{ m M}$ 50%	85.7 Percentage
Motor efficiency $\eta_{ m M}$ 75%	87.5 Percentage
Motor efficiency $\eta_{ m M}$ 100%	88.1 Percentage
Insulation class	F
Protection class	IP55

### Materials

Pump housing	5.1301/EN-GJL-250 KTL- coated
Impeller	Cast iron
Shaft	Stainless steel
Shaft seal	AQ1EGG
Lantern	5.1301/EN-GJL-250 KTL- coated

### **Installation dimensions**

Pipe connection on the suction side <i>DNs</i>	DN 50
Pipe connection on the pressure side <i>DNd</i>	DN 50

### Information for order placements

|--|



### Information for order placements

Product description	CronoLine-IL 50/140-4/2
Net weight, approx. <i>m</i>	67 kg
Article number	2120878