

Company name: Created by: Phone:

Descripti							
2000 ipti	on						
SP 125-17	7						
	A						
	i i						
	1						
	÷ +						
		Note! Product pic	cture may differ from	actual product			
Product N	o.: 17AK4317						
Submersible borehole pump, suitable for pumping clean water. Can be installed vertically or horizontally. All ste							
componer	nts are made in stainless	s steel, EN 1.430	01 (AISI 304), tha	t ensures high corrosive re	sistance. This pu		
	nking water approval.			al success had a second to second			
volume co	mpensating diaphragm.	The rewindable	motor contructio	d, water-lubricated journal n allows complete access	to the windinas fo		
easy rewi	nding. The stator winding	gs are PE/PA ins	sulated made for	continous operations (S1).	Suitable for		
temperatures up to 50 °C. The motor is fitted with a mechanical shaft seal.							
The motor is not fitted with a temperature sensor. If temperature monitoring is desired, a Pt100 or Pt1000 senso can be fitted.							
The motor is for direct-on-line starting (DOL).							
	product details						
The pump	is suitable for application	ons similar to the	following:				
The pump - rav	is suitable for application	ons similar to the	following:				
The pump - rav - irrig	is suitable for application	ons similar to the	following:				
The pump - rav - irriq - gro - pre	is suitable for application v-water supply gation pundwater lowering ssure boosting	ons similar to the	following:				
The pump - rav - irrig - gro - pre - fou	is suitable for application v-water supply gation pundwater lowering	ons similar to the	following:				
The pump - rav - irrig - gro - pre - fou Pump	is suitable for application wwater supply gation bundwater lowering essure boosting intain applications.		-	a in stainless steel which m	akes them corro		
The pump - raw - irrig - gro - pre - fou Pump All pump s and wear-	is suitable for application v-water supply gation bundwater lowering essure boosting intain applications. surfaces that are in conta resistant. The corrosion	act with pumped diagram below s	liquids are made	in stainless steel which m lities of the pump and mote			
The pump - raw - irrig - gro - pre - fou Pump All pump s and wear-	is suitable for application v-water supply gation bundwater lowering essure boosting intain applications. surfaces that are in conta	act with pumped diagram below s	liquids are made	ilities of the pump and mote			
The pump - raw - irrig - gro - pre - fou Pump All pump s and wear- temperatur	is suitable for application y-water supply gation bundwater lowering essure boosting intain applications. surfaces that are in conta resistant. The corrosion ire in Celsius (y-axis) an	act with pumped diagram below s d the concentrat	liquids are made	ilities of the pump and mote			
The pump - raw - irrig - gro - pre - fou Pump All pump s and wear- temperatu	is suitable for application y-water supply gation bundwater lowering essure boosting intain applications. surfaces that are in conta resistant. The corrosion ire in Celsius (y-axis) an	act with pumped diagram below s d the concentrat	liquids are made	ilities of the pump and moto ppm (x-axis).			
The pump - raw - irrig - gro - pre - fou Pump All pump s and wear- temperatur	is suitable for application y-water supply gation bundwater lowering essure boosting intain applications. surfaces that are in conta resistant. The corrosion ire in Celsius (y-axis) an	act with pumped diagram below s d the concentrat	liquids are made	ilities of the pump and moto ppm (x-axis).			
The pump - raw - irrig - gro - pre - fou Pump All pump s and wear- temperatur	is suitable for application y-water supply gation bundwater lowering essure boosting intain applications. surfaces that are in conta resistant. The corrosion ire in Celsius (y-axis) an	act with pumped diagram below s d the concentrat	liquids are made	ilities of the pump and moto ppm (x-axis).			
The pump - raw - irrig - gro - pre - fou Pump All pump s and wear- temperatu	is suitable for application y-water supply gation bundwater lowering essure boosting intain applications. surfaces that are in conta resistant. The corrosion ire in Celsius (y-axis) an	act with pumped diagram below s d the concentrat	liquids are made	ilities of the pump and moto ppm (x-axis).			
The pump - raw - irrig - gro - pre - four Pump All pump s and wear- temperatur	is suitable for application y-water supply gation bundwater lowering essure boosting intain applications. surfaces that are in conta resistant. The corrosion ire in Celsius (y-axis) an	act with pumped diagram below s d the concentrat	liquids are made	ilities of the pump and moto ppm (x-axis).			
The pump - raw - irrig - gro - pre - four Pump All pump s and wear- temperatur 100 - 50 - 50	is suitable for application y-water supply gation bundwater lowering essure boosting intain applications. surfaces that are in conta resistant. The corrosion ire in Celsius (y-axis) an	act with pumped diagram below s d the concentrat	liquids are made	ilities of the pump and moto ppm (x-axis).			
The pump - raw - irrig - gro - pre - four Pump All pump s and wear- temperatur	is suitable for application y-water supply gation bundwater lowering essure boosting intain applications. surfaces that are in conta resistant. The corrosion ire in Celsius (y-axis) an	act with pumped diagram below s d the concentrat	liquids are made	ilities of the pump and moto ppm (x-axis).			
The pump - raw - gro - pre - four Pump All pump s and wear- temperatur 100 - 50 - 60 - 70 - 60 - 70 - 70	b is suitable for application y-water supply gation bundwater lowering essure boosting intain applications. surfaces that are in conta resistant. The corrosion ire in Celsius (y-axis) an ■ ENT	act with pumped diagram below s d the concentrat	liquids are made shows the capab ion of chloride in	ilities of the pump and mote ppm (x-axis).			
The pump - raw - gro - pre - four Pump All pump s and wear- temperatur 100 - 50 - 60 - 70 - 60 - 70 - 70	is suitable for application y-water supply gation bundwater lowering essure boosting intain applications. surfaces that are in conta resistant. The corrosion ire in Celsius (y-axis) an	act with pumped diagram belows d the concentrat	liquids are made	ilities of the pump and mote ppm (x-axis).			
The pump - raw - irrig - gro - pre - four Pump All pump s and wear- temperatur 100 - 0 - 0 - 0 - 0 - 0 - 0 - 0 -	b is suitable for application y-water supply gation bundwater lowering essure boosting intain applications. surfaces that are in conta resistant. The corrosion ire in Celsius (y-axis) an 100 EN 1 100 EN 1	act with pumped diagram below s d the concentrat	liquids are made shows the capab ion of chloride in	ilities of the pump and mote ppm (x-axis).	or in relation to th		
The pump - raw - irrig - gro - pre - four Pump All pump s and wear- temperatur 100 - four 0 - four - fou	b is suitable for application y-water supply gation bundwater lowering essure boosting intain applications. surfaces that are in conta resistant. The corrosion ire in Celsius (y-axis) an 100 600 800 1000 1200 1400 1600 pmer parts in the pump a and long service interval	act with pumped diagram below s d the concentrat	liquids are made shows the capab ion of chloride in	ilities of the pump and mote ppm (x-axis).	or in relation to th good wear		
The pump - raw - irrig - gro - pre - four Pump All pump s and wear- temperatur 100 - 0 - 0 - 0 - 0 - 0 - 0 - 0 -	b is suitable for application y-water supply gation bundwater lowering essure boosting intain applications. surfaces that are in conta resistant. The corrosion ire in Celsius (y-axis) an 100 EN 1 EN 1 100 EN 1 100 EN 1 EN	act with pumped diagram below s d the concentrat	liquids are made shows the capab ion of chloride in 4000 6000 8000 122 R (Nitrile-Butadien	ilities of the pump and moto ppm (x-axis).	or in relation to th good wear		
The pump - raw - irrig - gro - pre - four Pump All pump s and wear- temperatur 100 - 0 - 0 - 0 - 0 - 0 - 0 - 0 -	b is suitable for application y-water supply gation bundwater lowering essure boosting intain applications. surfaces that are in conta resistant. The corrosion ire in Celsius (y-axis) an 100 600 800 1000 1200 1400 1600 pmer parts in the pump a and long service interval	act with pumped diagram below s d the concentrat	liquids are made shows the capab ion of chloride in 4000 6000 8000 122 R (Nitrile-Butadien	ilities of the pump and moto ppm (x-axis).	or in relation to th good wear		



Company name: Created by: Phone:

## 10/11/2020

## Qty. Description The pump is built with octagonal bearings with sand flush channels that minimise wear. As wear of the pump is inevitable, the pump design allows for easy replacement of all internal wear parts (bearings, impeller, wear rings and seal rings) to maintain high performance and a long lifetime. The suction interconnector is fitted with a strainer to prevent large particles from entering the pump. Motor The winding wire is made from pure electrolytic cobber insulated by extruded two layers of PE/PA with high dielectric strength properties allowing direct contact between the motor fluid and winding wire. This ensures the best possible cooling of the winding wire. The PA layer ensures high mechanical wear properties of the winding wire The shaft seal faces are SiC/SiC. The material combination gives good performance when abrasive particles (sand) is present. Together with the shaft seal housing, the sand shield forms a labyrinth seal, which during normal operating conditions prevents penetration of sand particles into the shaft seal. This shaft seal is drinking water approved. The motor can be fitted with a Pt100 or Pt1000 sensor that together with a control unit ensures that the maximum operating temperature conditions are not exceeded. Liquid: Pumped liquid: Water Maximum liquid temperature: 40 °C Max liquid t at 0.15 m/sec: 35 °C Max liquid t at 0.5 m/sec: 40 °C Selected liquid temperature: 20 °C Density: 998.2 kg/m<sup>3</sup> Technical: Pump speed on which pump data are based: 2900 rpm Rated flow: 125 m<sup>3</sup>/h Rated head: 348 m Shaft seal for motor: SIC/SIC Curve tolerance: ISO9906:2012 3B Motor version: T40 Materials: Pump: Stainless steel EN 1.4301 AISI AISI 304 Impeller: Stainless steel EN 1.4301 AISI AISI 304 Motor: Cast iron DIN W.-Nr. 0.6025 ASTM 35-40 Installation: Pump outlet: RP6 Motor diameter: 10 inch Electrical data: MMS10000 Motor type: Rated power - P2: 170 kW Power (P2) required by pump: 170 kW Mains frequency: 50 Hz Rated voltage: 3 x 380-400-415 V Rated current: 365-365-375 A Starting current: 570-600-600 % Cos phi - power factor: 0.85-0.81-0.77 Rated speed: 2910-2920-2930 rpm

Printed from Grundfos Product Centre [2020.10.020]

Enclosure class (IEC 34-5):

direct-on-line

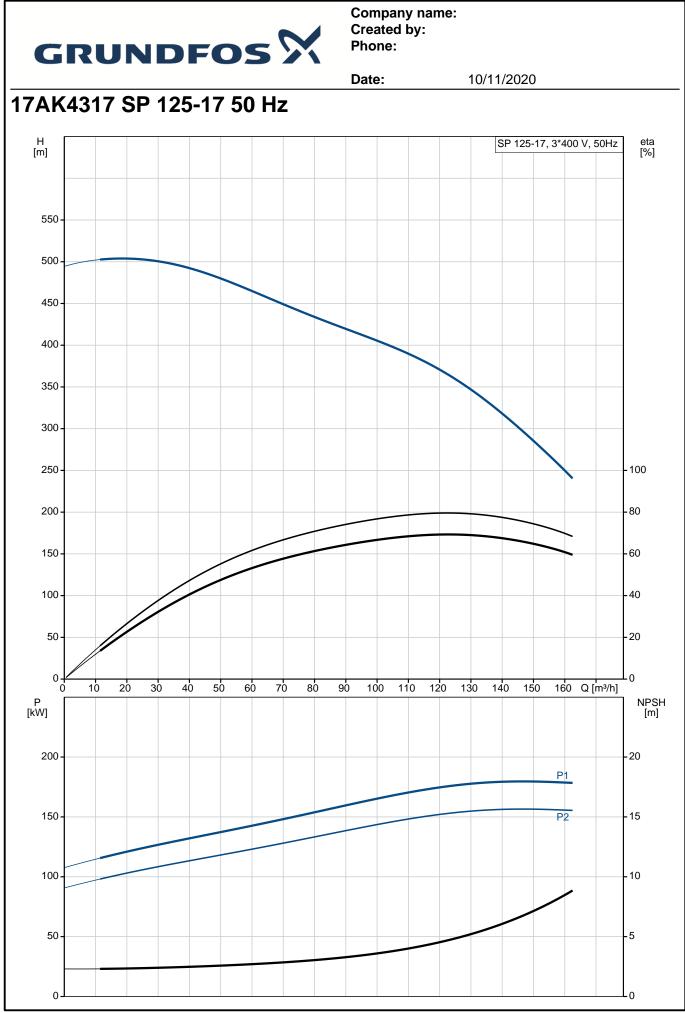
IP68

Start. method:



Company name: Created by:

	GRUNDF		Date:	10/11/2020		
	Description		Duto.	10/11/2020		
_	Built-in temp. transmitter:	no				
	Motor No:	96457292				
	Windings:	PE2/PA				
		,				
	Others:					
	Minimum efficiency index, ME					
	ErP status:	EuP Standalone	/Prod.			
	Net weight:	703 kg				
	Gross weight:	808 kg				
	Shipping volume:	1.54 m³				
	Country of origin:	DK				
	Custom tariff no .:	84137029				





Description

Product name:

Product No:

based: Rated flow:

Stages:

Model:

Valve:

Pump:

Pump:

Pump: Impeller:

Impeller:

Impeller:

Motor:

Motor:

Motor:

Liquid:

Density:

Installation:

Pump outlet:

Motor diameter:

Pumped liquid:

Electrical data: Motor type:

Rated power - P2:

Mains frequency:

Rated voltage:

Rated current:

Rated speed:

Start. method:

Motor protec: Thermal protec:

Motor No:

Windings:

Others:

Starting current:

Applic. motor:

EAN number: Technical:

Rated head:

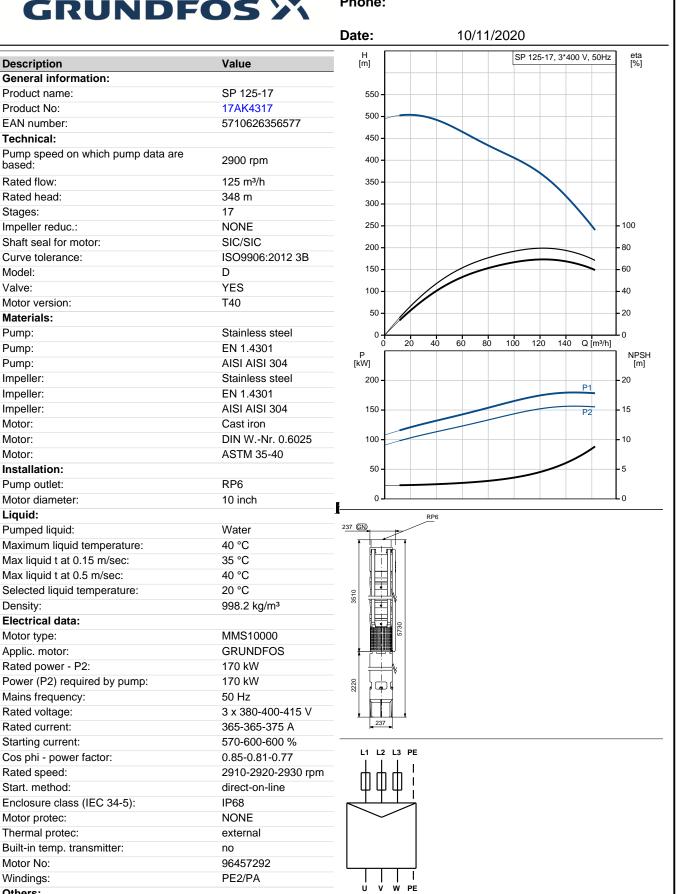
Impeller reduc.:

Curve tolerance:

Motor version:

Materials:

## **Company name:** Created by: Phone:



Μ

3~

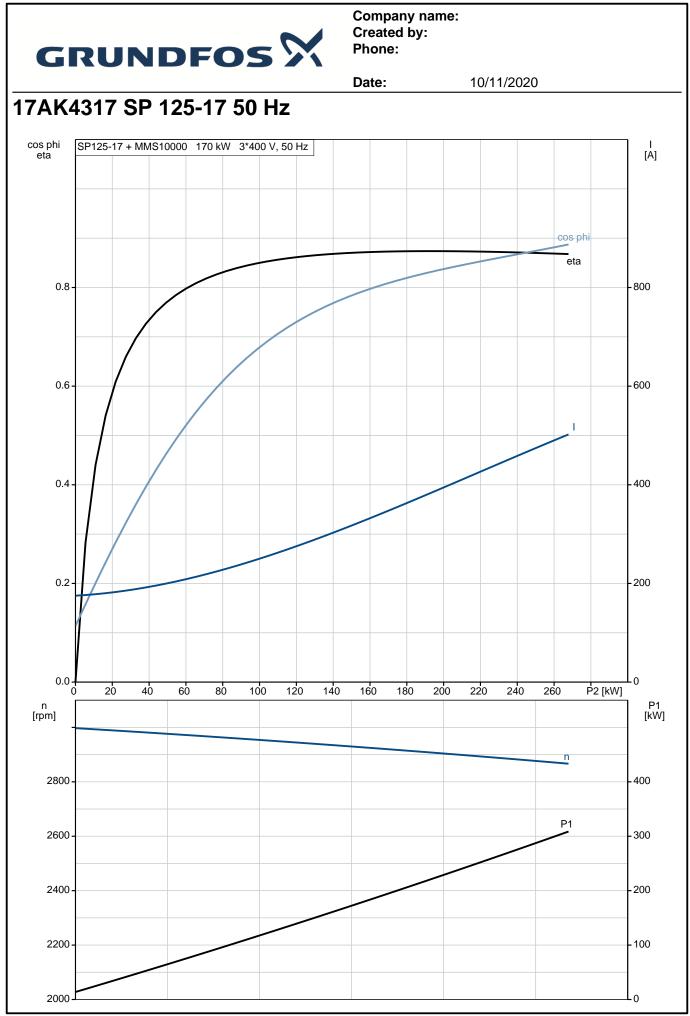
Minimum efficiency index, MEI ≥: - --EuP Standalone/Prod. ErP status: Net weight: 703 kg

Printed from Grundfos Product Centre [2020.10.020]



Company name: Created by: Phone:

Date:10/11/2020DescriptionValueGross weight:808 kgShipping volume:1.54 m³Country of origin:DKCustom tariff no.:84137029



Printed from Grundfos Product Centre [2020.10.020]

