

Date: 10/11/2020

Qty. | Description

1 SP 60-1-A



Note! Product picture may differ from actual product

Product No.: 14A019A1

Submersible borehole pump, suitable for pumping clean water. Can be installed vertically or horizontally. All steel components are made in stainless steel, EN 1.4301 (AISI 304), that ensures high corrosive resistance. This pump carries drinking water approval.

The pump is fitted with a 1.5 kW MS402 motor with sand shield, lip seal, water-lubricated journal bearings and a volume compensating diaphragm. The motor is a canned type submersible motor offering good mechanical stability and high efficiency. Suitable for temperatures up to 40 °C.

The motor is not fitted with a temperature sensor. If temperature monitoring is desired, a Pt1000 sensor can be fitted.

The motor is for direct-on-line starting (DOL).

Further product details

The pump is suitable for applications similar to the following:

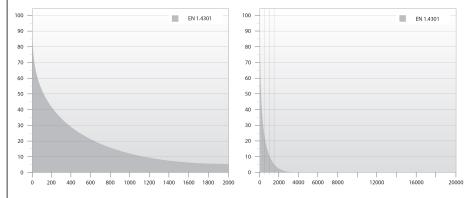
- raw-water supply
- irrigation
- groundwater lowering
- pressure boosting
- fountain applications.

The Grundfos SP pump is renowned for its high efficiency and already complies with the requirements of the Minimum Efficiency Index, and therefore Grundfos is amongst the best in class within submersible pumps.



Pump

All pump surfaces that are in contact with pumped liquids are made in stainless steel which makes them corrosionand wear-resistant. The corrosion diagram below shows the capabilities of the pump and motor in relation to the temperature in Celsius (y-axis) and the concentration of chloride in ppm (x-axis).





Date: 10/11/2020

Qty. | Description

The elastomer parts in the pump are made of NBR (Nitrile-Butadiene Rubber) which ensures good wear resistance and long service intervals.

In case the pump is used for pumping water with high content of hydrocarbons or solvents, Grundfos offers FKM rubber parts (Fluorocarbon) which are oil and temperature-resistant up to 90 °C.

The pump is built with octagonal bearings with sand flush channels that minimise wear. As wear of the pump is inevitable, the pump design allows for easy replacement of all internal wear parts (bearings, impeller, wear rings and seal rings) to maintain high performance and a long lifetime.

The suction interconnector is fitted with a strainer to prevent large particles from entering the pump. The suction interconnector is designed to comply with NEMA standards for motor mounting/dimensions.

Motor

The stator is hermetically encapsulated in stainless steel and the windings are embedded in polymer compound. This results in high mechanical stability, optimum cooling and reduces the risk of short circuits in the windings.

The shaft seal is of the lip seal type characterised by low friction against the rotor shaft. The NBR elastomer offers good wear resistance, good elasticity and resistance to particles. The rubber material is approved for use in potable water.

The motor can be fitted with a Pt100 or Pt1000 sensor that together with a control unit ensures that the maximum operating temperature conditions are not exceeded.

Liquid:

Pumped liquid: Water

Maximum liquid temperature: 40 °C

Max liquid t at 0.15 m/sec: 40 °C

Selected liquid temperature: 20 °C

Density: 998.2 kg/m³

Technical:

Pump speed on which pump data are based: 2900 rpm

Rated flow: 60 m³/h
Rated head: 4 m
Shaft seal for motor: LIPSEAL
Approvals on nameplate: CE,EAC

Curve tolerance: ISO9906:2012 3B

Motor version: T40

Materials:

Pump: Stainless steel

EN 1.4301

AISI AISI 304

Impeller: Stainless steel EN 1.4301

AISI AISI 304 Stainless steel

Motor: Stainless steel
DIN W.-Nr. 1.4301

AISI 304

Installation:

Pump outlet: RP4 Motor diameter: 4 inch

Electrical data:

Motor type: MS402
Rated power - P2: 1.5 kW
Power (P2) required by pump: 1.5 kW
Mains frequency: 50 Hz

 Rated voltage:
 3 x 380-400-415 V

 Rated current:
 4.10-4.20-4.40 A

 Starting current:
 490-500-500 %

 Cos phi - power factor:
 0.80-0.75-0.70



Date: 10/11/2020

Qty. | Description

Rated speed: 2850-2860-2870 rpm

Start. method: direct-on-line

Enclosure class (IEC 34-5): IP68
Insulation class (IEC 85): B
Built-in temp. transmitter: no
Motor No: 79192006

Others:

Minimum efficiency index, MEI ≥: 0.40

ErP status: EuP Standalone/Prod.

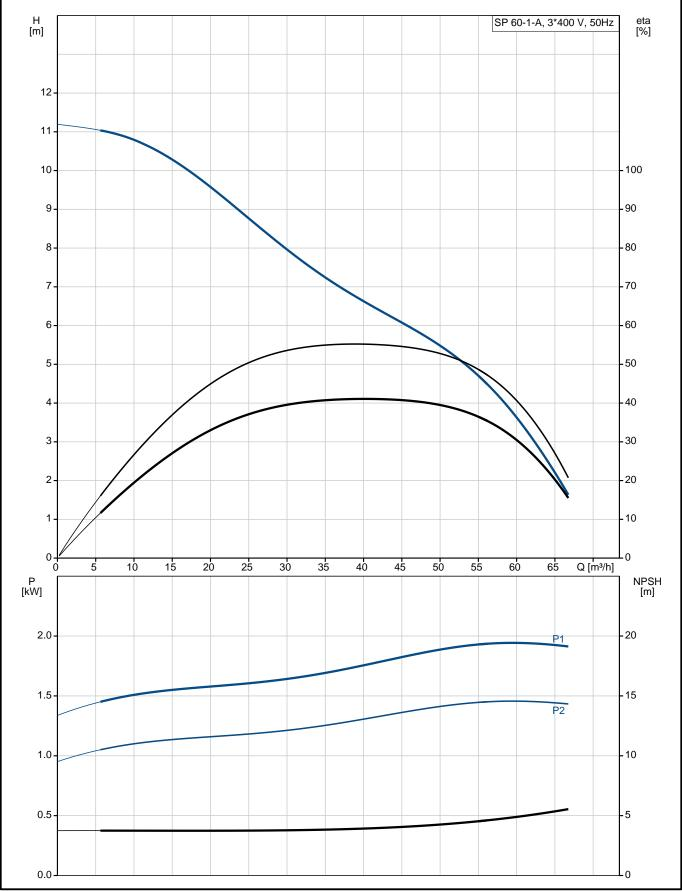
Net weight:
Gross weight:
Shipping volume:
Finnish LVI No.:
Country of origin:
Custom tariff no.:

18.6 kg
21.2 kg
0.032 m³
4762750
DK
84137029



Date: 10/11/2020

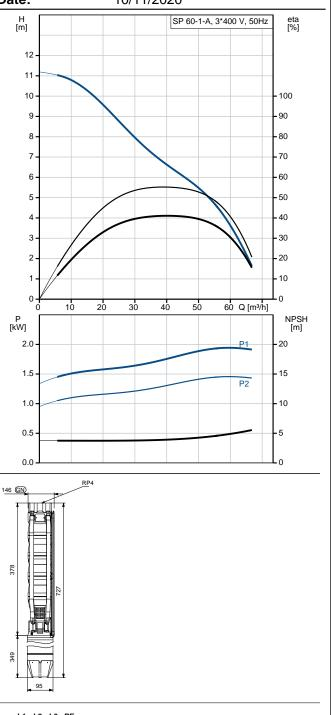
14A019A1 SP 60-1-A 50 Hz

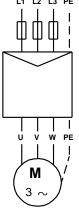




Date: 10/11/2020

Description	Value
General information:	
Product name:	SP 60-1-A
Product No:	14A019A1
EAN number:	5700393575523
Price:	GBP 2074
Technical:	
Pump speed on which pump data are based:	2900 rpm
Rated flow:	60 m³/h
Rated head:	4 m
Stages:	1
Impeller reduc.:	A
Shaft seal for motor:	LIPSEAL
Approvals on nameplate:	CE,EAC
Curve tolerance:	ISO9906:2012 3B
Model:	В
Valve:	YES
Motor version:	T40
Materials:	
Pump:	Stainless steel
Pump:	EN 1.4301
Pump:	AISI AISI 304
Impeller:	Stainless steel
Impeller:	EN 1.4301
Impeller:	AISI AISI 304
Motor:	Stainless steel
Motor:	DIN WNr. 1.4301
Motor:	AISI 304
Installation:	
Pump outlet:	RP4
Motor diameter:	4 inch
Liquid:	
Pumped liquid:	Water
Maximum liquid temperature:	40 °C
Max liquid t at 0.15 m/sec:	40 °C
•	20 °C
Selected liquid temperature:	
Density:	998.2 kg/m³
	140400
Motor type:	MS402
Applic. motor:	GRUNDFOS
Rated power - P2:	1.5 kW
Power (P2) required by pump:	1.5 kW
Mains frequency:	50 Hz
Rated voltage:	3 x 380-400-415 V
Rated current:	4.10-4.20-4.40 A
Starting current:	490-500-500 %
Cos phi - power factor:	0.00 0.75 0.70
	0.80-0.75-0.70
Rated speed:	2850-2860-2870 rpm
•	
Start. method:	2850-2860-2870 rpm
Start. method: Enclosure class (IEC 34-5):	2850-2860-2870 rpm direct-on-line
Start. method: Enclosure class (IEC 34-5): Insulation class (IEC 85):	2850-2860-2870 rpm direct-on-line IP68 B
Start. method: Enclosure class (IEC 34-5): Insulation class (IEC 85): Motor protec:	2850-2860-2870 rpm direct-on-line IP68 B NONE
Start. method: Enclosure class (IEC 34-5): Insulation class (IEC 85): Motor protec: Thermal protec:	2850-2860-2870 rpm direct-on-line IP68 B NONE external
Start. method: Enclosure class (IEC 34-5): Insulation class (IEC 85): Motor protec: Thermal protec: Built-in temp. transmitter:	2850-2860-2870 rpm direct-on-line IP68 B NONE external
Start. method: Enclosure class (IEC 34-5): Insulation class (IEC 85): Motor protec: Thermal protec: Built-in temp. transmitter: Motor No:	2850-2860-2870 rpm direct-on-line IP68 B NONE external
Start. method: Enclosure class (IEC 34-5): Insulation class (IEC 85): Motor protec: Thermal protec: Built-in temp. transmitter: Motor No: Others:	2850-2860-2870 rpm direct-on-line IP68 B NONE external no 79192006
Start. method: Enclosure class (IEC 34-5): Insulation class (IEC 85): Motor protec: Thermal protec: Built-in temp. transmitter: Motor No:	2850-2860-2870 rpm direct-on-line IP68 B NONE external no 79192006
Start. method: Enclosure class (IEC 34-5): Insulation class (IEC 85): Motor protec: Thermal protec: Built-in temp. transmitter: Motor No: Others:	2850-2860-2870 rpm direct-on-line IP68 B NONE external no 79192006







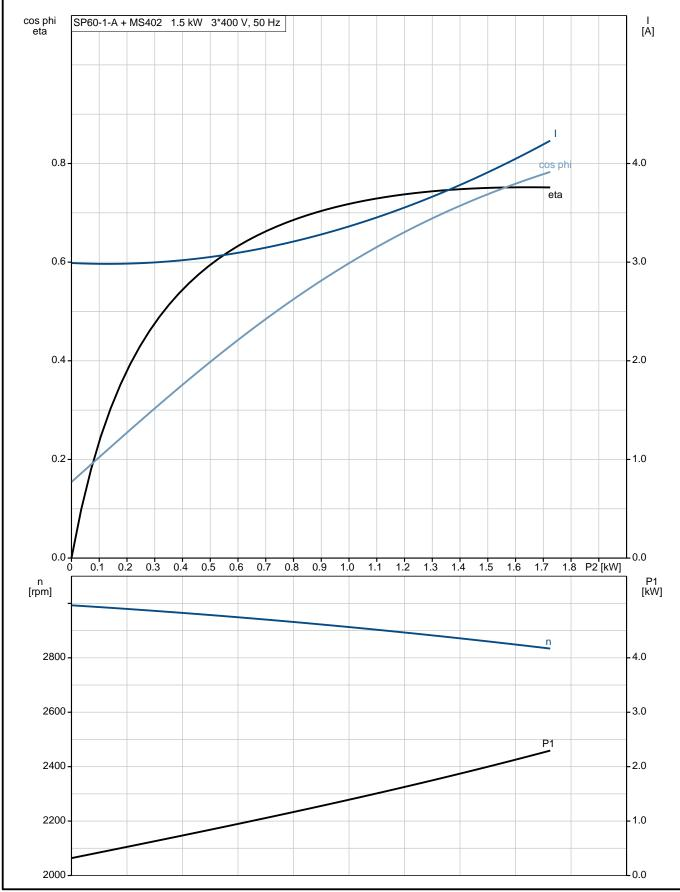
Date: 10/11/2020

Description	Value
Net weight:	18.6 kg
Gross weight:	21.2 kg
Shipping volume:	0.032 m ³
Finnish LVI No.:	4762750
Country of origin:	DK
Custom tariff no.:	84137029



Date: 10/11/2020

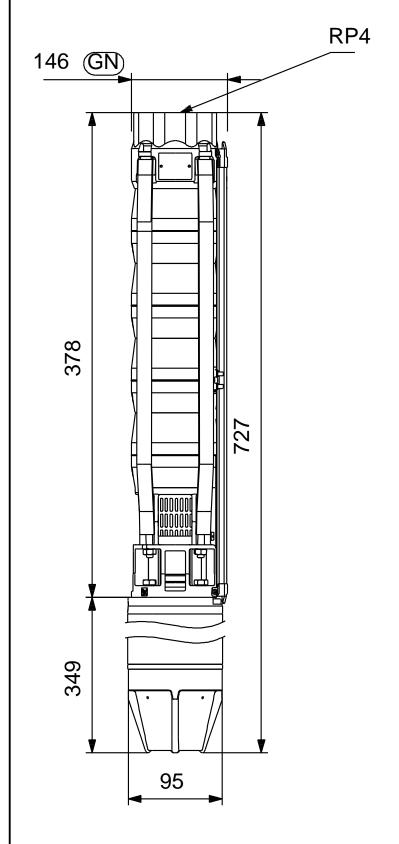
14A019A1 SP 60-1-A 50 Hz





Date: 10/11/2020

14A019A1 SP 60-1-A 50 Hz

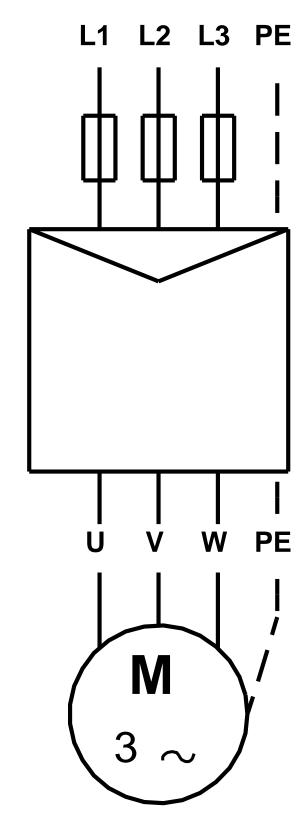


Note! All units are in [mm] unless others are stated. Disclaimer: This simplified dimensional drawing does not show all details.



Date: 10/11/2020

14A019A1 SP 60-1-A 50 Hz



Note! All units are in [mm] unless others are stated.