

Date: 10/11/2020

Qty. | Description

1 SP 60-12



Note! Product picture may differ from actual product

Product No.: 14A01912

Submersible borehole pump, suitable for pumping clean water. Can be installed vertically or horizontally. All steel components are made in stainless steel, EN 1.4301 (AISI 304), that ensures high corrosive resistance. This pump carries drinking water approval.

The pump is fitted with a 22 kW MS6000 motor with sand shield, mechanical shaft seal, water-lubricated journal bearings and a volume compensating diaphragm. The motor is a canned type submersible motor offering good mechanical stability and high efficiency. Suitable for temperatures up to 40 °C.

The motor is fitted with the Grundfos Tempcon sensor that, by use of powerline communication together with a MP204 control panel, enables temperature monitoring.

The motor is for direct-on-line starting (DOL).

Further product details

The pump is suitable for applications similar to the following:

- raw-water supply
- irrigation
- groundwater lowering
- pressure boosting
- fountain applications.

The Grundfos SP pump is renowned for its high efficiency and already complies with the requirements of the Minimum Efficiency Index, and therefore Grundfos is amongst the best in class within submersible pumps.

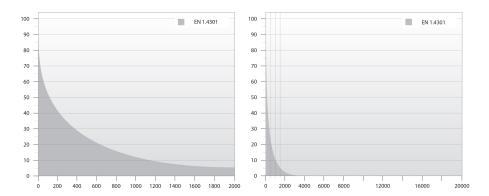


Pump

All pump surfaces that are in contact with pumped liquids are made in stainless steel which makes them corrosionand wear-resistant. The corrosion diagram below shows the capabilities of the pump and motor in relation to the temperature in Celsius (y-axis) and the concentration of chloride in ppm (x-axis).



Date: 10/11/2020



The elastomer parts in the pump are made of NBR (Nitrile-Butadiene Rubber) which ensures good wear resistance and long service intervals.

In case the pump is used for pumping water with high content of hydrocarbons or solvents, Grundfos offers FKM rubber parts (Fluorocarbon) which are oil and temperature-resistant up to 90 °C.

The pump is built with octagonal bearings with sand flush channels that minimise wear. As wear of the pump is inevitable, the pump design allows for easy replacement of all internal wear parts (bearings, impeller, wear rings and seal rings) to maintain high performance and a long lifetime.

The suction interconnector is fitted with a strainer to prevent large particles from entering the pump. The suction interconnector is designed to comply with NEMA standards for motor mounting/dimensions.

Motor

The stator is hermetically encapsulated in stainless steel and the windings are embedded in polymer compound. This results in high mechanical stability, optimum cooling and reduces the risk of short circuits in the windings.

The shaft seal faces are ceramic/carbon. The material combination provides good dry-running resistance. Together with the shaft seal housing, the sand shield forms a labyrinth seal, which during normal operating conditions prevents penetration of sand particles into the shaft seal.

The motor is fitted with the Grundfos Tempcon temperature sensor device that includes a NTC-resistor which senses the temperature. The resistor is built-in close to the winding. The temperature is converted into a high-frequency signal which is sent via the submersible drop cable and which can be converted into a temperature reading by means of Grundfos MP204.

The MP204 is an electronic motor protection device that also monitors the supply network quality to protect the submersible motor against supply network disturbances.



Liquid:

Pumped liquid: Water

Maximum liquid temperature: 40 °C

Max liquid t at 0.15 m/sec: 40 °C

Selected liquid temperature: 20 °C

Density: 998.2 kg/m³

Technical:

Pump speed on which pump data are based: 2900 rpm

Rated flow: 60 m³/h
Rated head: 95 m

Shaft seal for motor: CER/CARNBR Approvals on nameplate: CE,GOST2



Date: 10/11/2020

Qty. | Description

Curve tolerance: ISO9906:2012 3B

Motor version: T40

Materials:

Pump: Stainless steel

EN 1.4301 AISI AISI 304

Impeller: Stainless steel

EN 1.4301 AISI AISI 304

Motor: Stainless steel

DIN W.-Nr. 1.4301

AISI 304

Installation:

Pump outlet: RP4 Motor diameter: 6 inch

Electrical data:

Motor type: MS6000
Rated power - P2: 22 kW
Power (P2) required by pump: 22 kW
Mains frequency: 50 Hz

 Rated voltage:
 3 x 380-400-415 V

 Rated current:
 49.5-47.5-46.5 A

 Starting current:
 480-530-560 %

 Cos phi - power factor:
 0.86-0.84-0.82

 Rated speed:
 2850-2870-2880 rpm

Start. method: direct-on-line

Enclosure class (IEC 34-5): IP68
Insulation class (IEC 85): F
Built-in temp. transmitter: yes
Motor No: 78195518

Others:

Minimum efficiency index, MEI ≥: 0.40

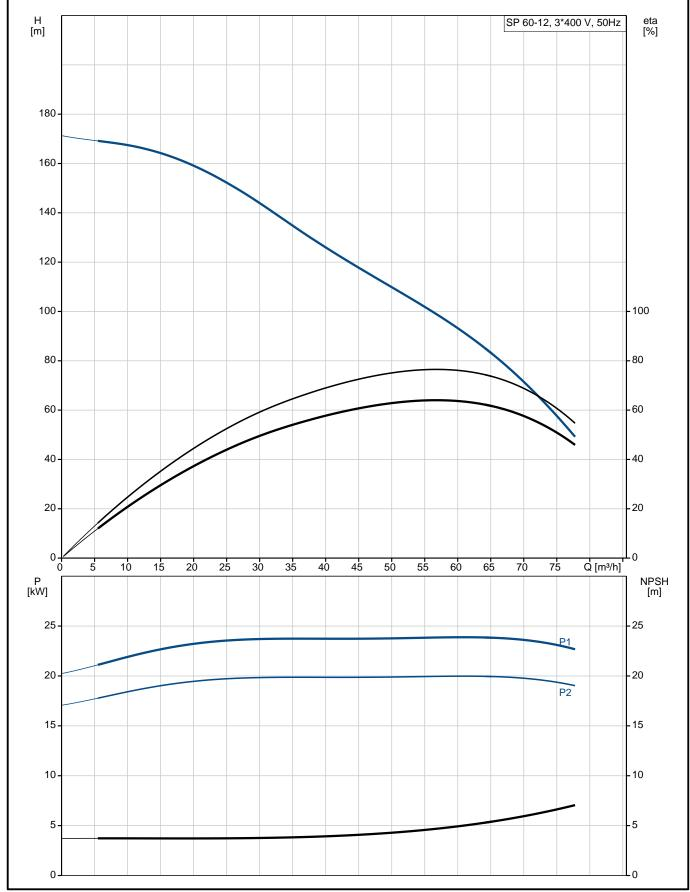
ErP status: EuP Standalone/Prod.

Net weight: 102 kg
Gross weight: 137 kg
Shipping volume: 0.295 m³
Danish VVS No.: 388343120
Finnish LVI No.: 4762761
Country of origin: GB
Custom tariff no.: 84137029



Date: 10/11/2020

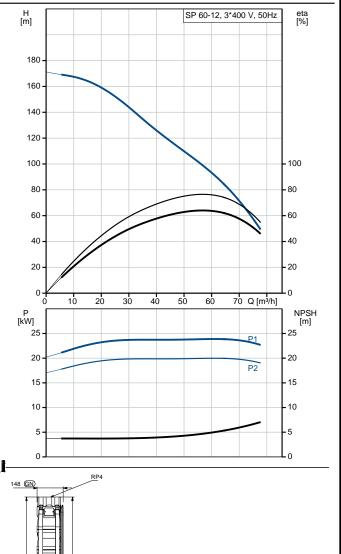
14A01912 SP 60-12 50 Hz

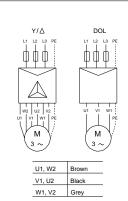




Date: 10/11/2020

Description	Value
General information:	
Product name:	SP 60-12
Product No:	14A01912
EAN number:	5708601060298
Price:	GBP 7364
Technical:	
Pump speed on which pump data are	
based:	2900 rpm
Rated flow:	60 m³/h
Rated head:	95 m
Stages:	12
Impeller reduc.:	NONE
Shaft seal for motor:	CER/CARNBR
Approvals on nameplate:	CE,GOST2
Curve tolerance:	ISO9906:2012 3B
Model:	В
	_
Valve:	YES
Motor version:	T40
Materials:	
Pump:	Stainless steel
Pump:	EN 1.4301
Pump:	AISI AISI 304
Impeller:	Stainless steel
Impeller:	EN 1.4301
Impeller:	AISI AISI 304
Motor:	Stainless steel
Motor:	DIN WNr. 1.4301
Motor:	AISI 304
Installation:	
Pump outlet:	RP4
Motor diameter:	6 inch
Liquid:	
Pumped liquid:	Water
Maximum liquid temperature:	40 °C
Max liquid t at 0.15 m/sec:	40 °C
Selected liquid temperature:	20 °C
Density:	
Donoity.	998 2 ka/m³
Flectrical data:	998.2 kg/m³
Electrical data:	
Motor type:	MS6000
Motor type: Applic. motor:	MS6000 GRUNDFOS
Motor type: Applic. motor: Rated power - P2:	MS6000 GRUNDFOS 22 kW
Motor type: Applic. motor: Rated power - P2: Power (P2) required by pump:	MS6000 GRUNDFOS 22 kW 22 kW
Motor type: Applic. motor: Rated power - P2: Power (P2) required by pump: Mains frequency:	MS6000 GRUNDFOS 22 kW 22 kW 50 Hz
Motor type: Applic. motor: Rated power - P2: Power (P2) required by pump: Mains frequency: Rated voltage:	MS6000 GRUNDFOS 22 kW 22 kW 50 Hz 3 x 380-400-415 V
Motor type: Applic. motor: Rated power - P2: Power (P2) required by pump: Mains frequency: Rated voltage: Rated current:	MS6000 GRUNDFOS 22 kW 22 kW 50 Hz 3 x 380-400-415 V 49.5-47.5-46.5 A
Motor type: Applic. motor: Rated power - P2: Power (P2) required by pump: Mains frequency: Rated voltage: Rated current: Starting current:	MS6000 GRUNDFOS 22 kW 22 kW 50 Hz 3 x 380-400-415 V 49.5-47.5-46.5 A 480-530-560 %
Motor type: Applic. motor: Rated power - P2: Power (P2) required by pump: Mains frequency: Rated voltage: Rated current: Starting current: Cos phi - power factor:	MS6000 GRUNDFOS 22 kW 22 kW 50 Hz 3 x 380-400-415 V 49.5-47.5-46.5 A 480-530-560 % 0.86-0.84-0.82
Motor type: Applic. motor: Rated power - P2: Power (P2) required by pump: Mains frequency: Rated voltage: Rated current: Starting current: Cos phi - power factor: Rated speed:	MS6000 GRUNDFOS 22 kW 22 kW 50 Hz 3 x 380-400-415 V 49.5-47.5-46.5 A 480-530-560 %
Motor type: Applic. motor: Rated power - P2: Power (P2) required by pump: Mains frequency: Rated voltage: Rated current: Starting current: Cos phi - power factor: Rated speed: Start. method:	MS6000 GRUNDFOS 22 kW 22 kW 50 Hz 3 x 380-400-415 V 49.5-47.5-46.5 A 480-530-560 % 0.86-0.84-0.82 2850-2870-2880 rpm direct-on-line
Motor type: Applic. motor: Rated power - P2: Power (P2) required by pump: Mains frequency: Rated voltage: Rated current: Starting current: Cos phi - power factor: Rated speed: Start. method: Enclosure class (IEC 34-5):	MS6000 GRUNDFOS 22 kW 22 kW 50 Hz 3 x 380-400-415 V 49.5-47.5-46.5 A 480-530-560 % 0.86-0.84-0.82 2850-2870-2880 rpm direct-on-line IP68
Motor type: Applic. motor: Rated power - P2: Power (P2) required by pump: Mains frequency: Rated voltage: Rated current: Starting current: Cos phi - power factor: Rated speed: Start. method: Enclosure class (IEC 34-5): Insulation class (IEC 85):	MS6000 GRUNDFOS 22 kW 22 kW 50 Hz 3 x 380-400-415 V 49.5-47.5-46.5 A 480-530-560 % 0.86-0.84-0.82 2850-2870-2880 rpm direct-on-line
Motor type: Applic. motor: Rated power - P2: Power (P2) required by pump: Mains frequency: Rated voltage: Rated current: Starting current: Cos phi - power factor: Rated speed: Start. method: Enclosure class (IEC 34-5):	MS6000 GRUNDFOS 22 kW 22 kW 50 Hz 3 x 380-400-415 V 49.5-47.5-46.5 A 480-530-560 % 0.86-0.84-0.82 2850-2870-2880 rpm direct-on-line IP68
Motor type: Applic. motor: Rated power - P2: Power (P2) required by pump: Mains frequency: Rated voltage: Rated current: Starting current: Cos phi - power factor: Rated speed: Start. method: Enclosure class (IEC 34-5): Insulation class (IEC 85):	MS6000 GRUNDFOS 22 kW 22 kW 50 Hz 3 x 380-400-415 V 49.5-47.5-46.5 A 480-530-560 % 0.86-0.84-0.82 2850-2870-2880 rpm direct-on-line IP68
Motor type: Applic. motor: Rated power - P2: Power (P2) required by pump: Mains frequency: Rated voltage: Rated current: Starting current: Cos phi - power factor: Rated speed: Start. method: Enclosure class (IEC 34-5): Insulation class (IEC 85): Motor protec:	MS6000 GRUNDFOS 22 kW 22 kW 50 Hz 3 x 380-400-415 V 49.5-47.5-46.5 A 480-530-560 % 0.86-0.84-0.82 2850-2870-2880 rpm direct-on-line IP68 F NONE
Motor type: Applic. motor: Rated power - P2: Power (P2) required by pump: Mains frequency: Rated voltage: Rated current: Starting current: Cos phi - power factor: Rated speed: Start. method: Enclosure class (IEC 34-5): Insulation class (IEC 85): Motor protec: Thermal protec:	MS6000 GRUNDFOS 22 kW 22 kW 50 Hz 3 x 380-400-415 V 49.5-47.5-46.5 A 480-530-560 % 0.86-0.84-0.82 2850-2870-2880 rpm direct-on-line IP68 F NONE external
Motor type: Applic. motor: Rated power - P2: Power (P2) required by pump: Mains frequency: Rated voltage: Rated current: Starting current: Cos phi - power factor: Rated speed: Start. method: Enclosure class (IEC 34-5): Insulation class (IEC 85): Motor protec: Thermal protec: Built-in temp. transmitter:	MS6000 GRUNDFOS 22 kW 22 kW 50 Hz 3 x 380-400-415 V 49.5-47.5-46.5 A 480-530-560 % 0.86-0.84-0.82 2850-2870-2880 rpm direct-on-line IP68 F NONE external yes
Motor type: Applic. motor: Rated power - P2: Power (P2) required by pump: Mains frequency: Rated voltage: Rated current: Starting current: Cos phi - power factor: Rated speed: Start. method: Enclosure class (IEC 34-5): Insulation class (IEC 85): Motor protec: Thermal protec: Built-in temp. transmitter: Motor No: Others:	MS6000 GRUNDFOS 22 kW 22 kW 50 Hz 3 x 380-400-415 V 49.5-47.5-46.5 A 480-530-560 % 0.86-0.84-0.82 2850-2870-2880 rpm direct-on-line IP68 F NONE external yes
Motor type: Applic. motor: Rated power - P2: Power (P2) required by pump: Mains frequency: Rated voltage: Rated current: Starting current: Cos phi - power factor: Rated speed: Start. method: Enclosure class (IEC 34-5): Insulation class (IEC 85): Motor protec: Thermal protec: Built-in temp. transmitter: Motor No:	MS6000 GRUNDFOS 22 kW 22 kW 50 Hz 3 x 380-400-415 V 49.5-47.5-46.5 A 480-530-560 % 0.86-0.84-0.82 2850-2870-2880 rpm direct-on-line IP68 F NONE external yes 78195518







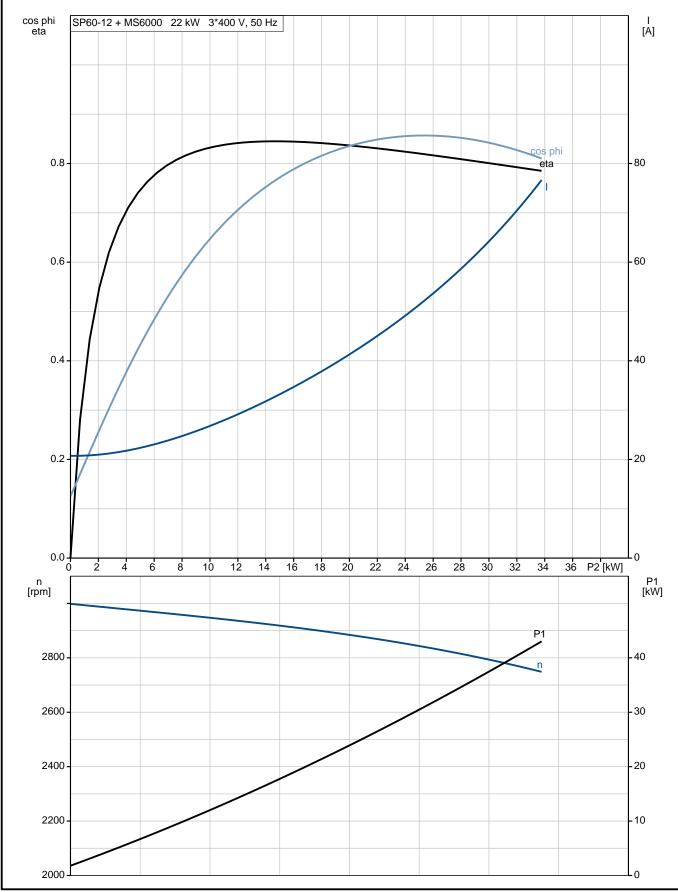
Date: 10/11/2020

Description	Value
Net weight:	102 kg
Gross weight:	137 kg
Shipping volume:	0.295 m ³
Danish VVS No.:	388343120
Finnish LVI No.:	4762761
Country of origin:	GB
Custom tariff no.:	84137029



Date: 10/11/2020

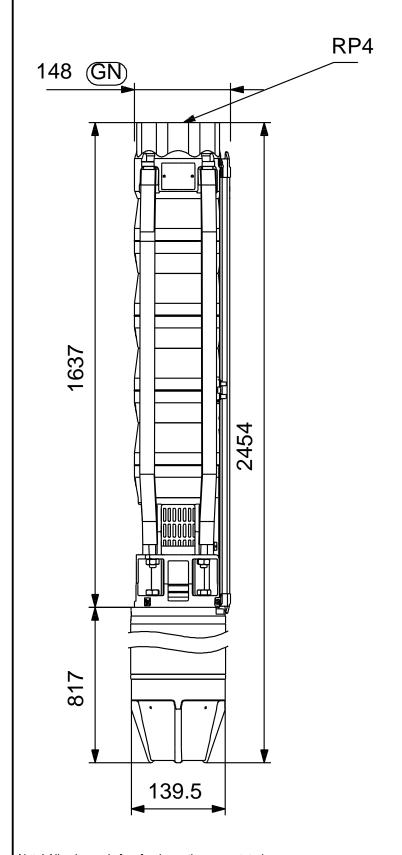
14A01912 SP 60-12 50 Hz





Date: 10/11/2020

14A01912 SP 60-12 50 Hz

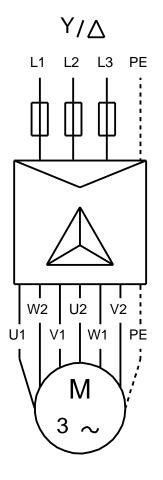


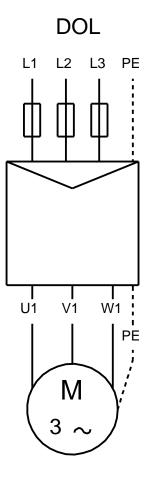
Note! All units are in [mm] unless others are stated. Disclaimer: This simplified dimensional drawing does not show all details.



Date: 10/11/2020

14A01912 SP 60-12 50 Hz





U1, W2	Brown
V1, U2	Black
W1, V2	Grey

Note! All units are in [mm] unless others are stated.