

Date: 10/11/2020

Qty. | Description

1 SP 30-39



Note! Product picture may differ from actual product

Product No.: 13A44339

Submersible borehole pump, suitable for pumping clean water. Can be installed vertically or horizontally. All steel components are made in stainless steel, EN 1.4301 (AISI 304), that ensures high corrosive resistance. This pump carries drinking water approval.

The pump is fitted with a 37 kW MMS6 motor with sand shield, water-lubricated journal bearings and a volume compensating diaphragm. The rewindable motor contruction allows complete access to the windings for easy rewinding. The stator windings are PE/PA insulated made for continous operations (S1). Suitable for temperatures up to 50 °C. The motor is fitted with a mechanical shaft seal.

The motor is for direct-on-line starting (DOL).

Further product details

The pump is suitable for applications similar to the following:

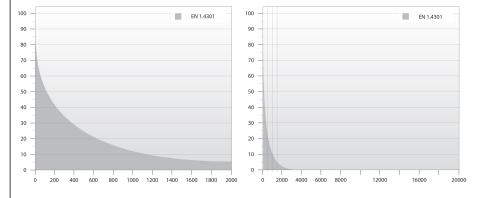
- raw-water supply
- irrigation
- groundwater lowering
- pressure boosting
- fountain applications.

The Grundfos SP pump is renowned for its high efficiency and already complies with the requirements of the Minimum Efficiency Index, and therefore Grundfos is amongst the best in class within submersible pumps.



Pump

All pump surfaces that are in contact with pumped liquids are made in stainless steel which makes them corrosionand wear-resistant. The corrosion diagram below shows the capabilities of the pump and motor in relation to the temperature in Celsius (y-axis) and the concentration of chloride in ppm (x-axis).





Date: 10/11/2020

Qty. | Description

The elastomer parts in the pump are made of NBR (Nitrile-Butadiene Rubber) which ensures good wear resistance and long service intervals.

In case the pump is used for pumping water with high content of hydrocarbons or solvents, Grundfos offers FKM rubber parts (Fluorocarbon) which are oil and temperature-resistant up to 90 °C.

The pump is built with octagonal bearings with sand flush channels that minimise wear. As wear of the pump is inevitable, the pump design allows for easy replacement of all internal wear parts (bearings, impeller, wear rings and seal rings) to maintain high performance and a long lifetime.

The suction interconnector is fitted with a strainer to prevent large particles from entering the pump. The suction interconnector is designed to comply with NEMA standards for motor mounting/dimensions.

Motor

The winding wire is made from pure electrolytic cobber insulated by extruded two layers of PE/PA with high dielectric strength properties allowing direct contact between the motor fluid and winding wire. This ensures the best possible cooling of the winding wire. The PA layer ensures high mechanical wear properties of the winding wire.

The shaft seal faces are SiC/SiC. The material combination gives good performance when abrasive particles (sand) is present. Together with the shaft seal housing, the sand shield forms a labyrinth seal, which during normal operating conditions prevents penetration of sand particles into the shaft seal. This shaft seal is drinking water approved.

Liquid:

Pumped liquid: Water

Maximum liquid temperature: 50 °C

Max liquid t at 0.5 m/sec: 50 °C

Selected liquid temperature: 20 °C

Density: 998.2 kg/m³

Technical:

Pump speed on which pump data are based: 2900 rpm

Rated flow: 30 m³/h
Rated head: 303 m
Shaft seal for motor: SIC/SIC
Approvals on nameplate: CE

Curve tolerance: ISO9906:2012 3B

Motor version: T50

Materials:

Pump: Stainless steel

EN 1.4301 AISI AISI 304

Impeller: Stainless steel

EN 1.4301 AISI AISI 304

Motor: Cast iron

DIN W.-Nr. 0.6025 ASTM 35-40

Installation:

Pump outlet: R3 Motor diameter: 6 inch

Electrical data:

Motor type: MMS6
Rated power - P2: 37 kW
Power (P2) required by pump: 37 kW
Mains frequency: 50 Hz

Rated voltage: 3 x 380-400-415 V

Service factor: 1.00

Rated current: 87.0-84.5-85.0 A Starting current: 455-495-510 %



Date: 10/11/2020

Qty. | Description

Cos phi - power factor: 0.85-0.82-0.79
Rated speed: 2830-2860-2870 rpm

Start. method: direct-on-line

Enclosure class (IEC 34-5): IP68
Motor No: 96879428
Windings: PE2/PA

Others:

Minimum efficiency index, MEI ≥: 0.50

ErP status: EuP Standalone/Prod.

Net weight:

Gross weight:

Shipping volume:

Country of origin:

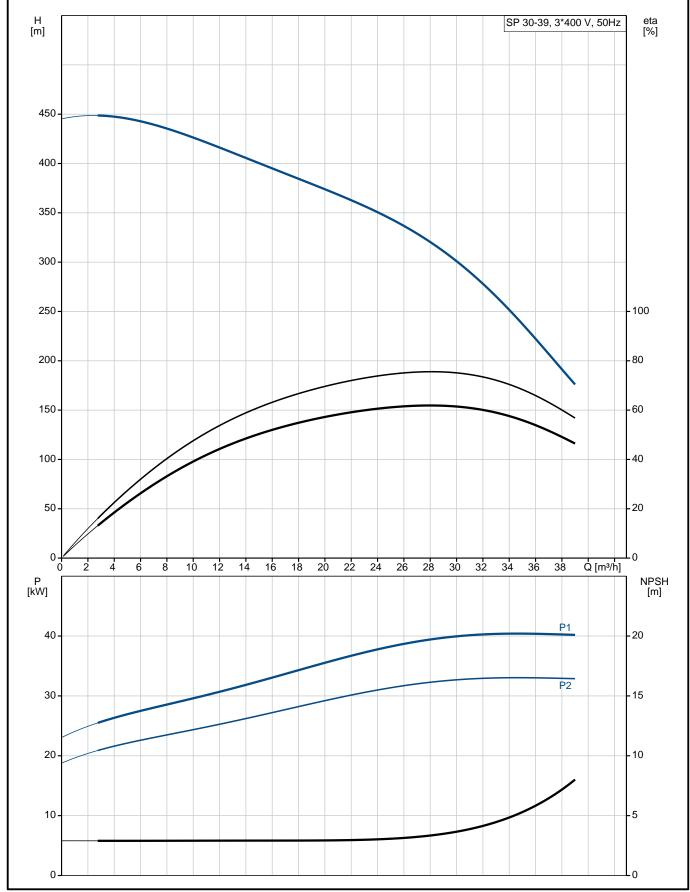
Custom tariff no.:

248 kg
324 kg
0.687 m³
DK
84137029



Date: 10/11/2020

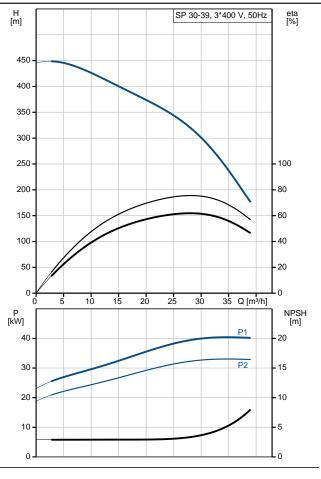
13A44339 SP 30-39 50 Hz




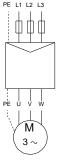


Date: 10/11/2020

Description	Value
General information:	value
Product name:	SP 30-39
Product No:	13A44339
EAN number:	5710626354283
Technical:	0.1002000.200
Pump speed on which pump data are	
based:	2900 rpm
Rated flow:	30 m³/h
Rated head:	303 m
Stages:	39
Impeller reduc.:	NONE
Shaft seal for motor:	SIC/SIC
Approvals on nameplate:	CE
Curve tolerance:	ISO9906:2012 3B
Model:	В
Valve:	YES
Motor version:	T50
Materials:	
Pump:	Stainless steel
Pump:	EN 1.4301
Pump:	AISI AISI 304
Impeller:	Stainless steel
Impeller:	EN 1.4301
Impeller:	AISI AISI 304
Motor:	Cast iron
Motor:	DIN WNr. 0.6025
Motor:	ASTM 35-40
Installation:	
Pump outlet:	R3
Motor diameter:	6 inch
Liquid:	
Pumped liquid:	Water
Maximum liquid temperature:	50 °C
Max liquid t at 0.5 m/sec:	50 °C
Selected liquid temperature:	20 °C
Density:	998.2 kg/m³
Electrical data:	•
Motor type:	MMS6
Applic. motor:	GRUNDFOS
Rated power - P2:	37 kW
Power (P2) required by pump:	37 kW
Mains frequency:	50 Hz
Rated voltage:	3 x 380-400-415 V
Service factor:	1.00
Rated current:	87.0-84.5-85.0 A
Starting current:	455-495-510 %
Cos phi - power factor:	0.85-0.82-0.79
Rated speed:	2830-2860-2870 rpm
Start. method:	direct-on-line
Enclosure class (IEC 34-5):	IP68
Motor protec:	NONE
Thermal protec:	external
Motor No:	96879428
Windings:	PE2/PA
Others:	
Minimum efficiency index, MEI ≥:	0.50
	EuP Standalone/Prod.
ErP status:	









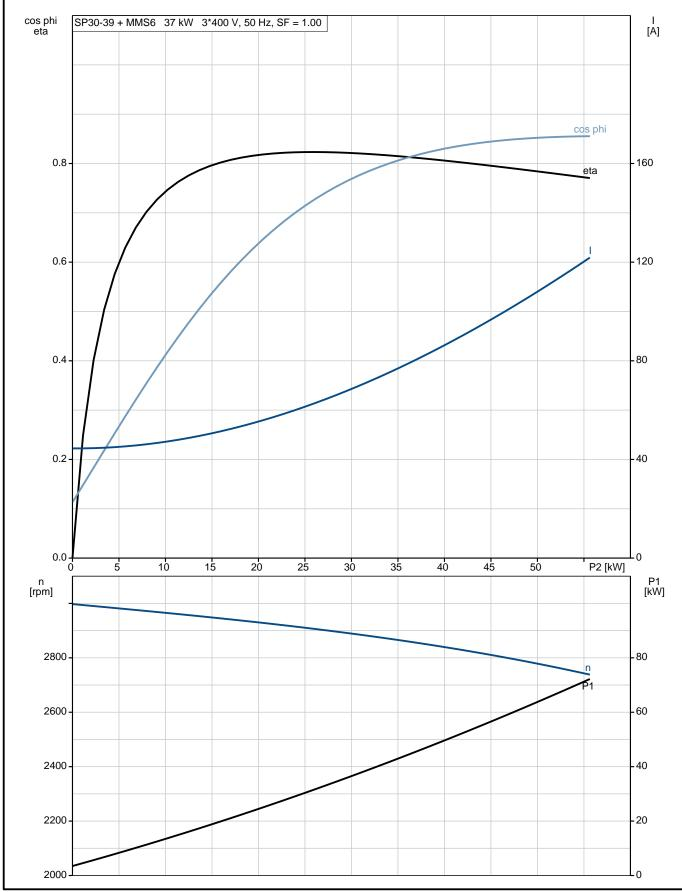
Date: 10/11/2020

Description	Value
Gross weight:	324 kg
Shipping volume:	0.687 m³
Country of origin:	DK
Custom tariff no.:	84137029



Date: 10/11/2020

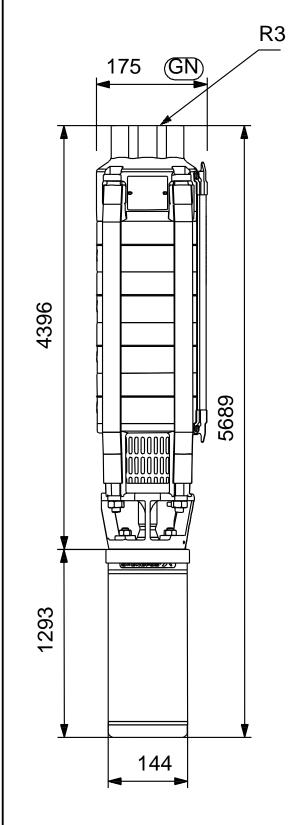
13A44339 SP 30-39 50 Hz





Date: 10/11/2020

13A44339 SP 30-39 50 Hz

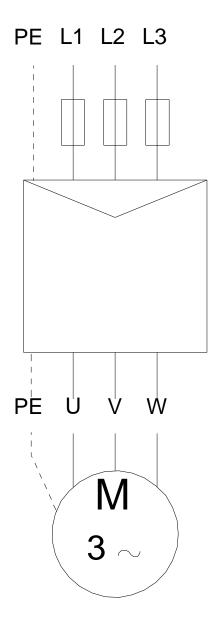


Note! All units are in [mm] unless others are stated. Disclaimer: This simplified dimensional drawing does not show all details.



Date: 10/11/2020

13A44339 SP 30-39 50 Hz



Note! All units are in [mm] unless others are stated.